# BATHROOMWARE

EVERY DETAIL IS AN INSPIRATION



#### WE ARE FREE TO BE CLEVER, STYLISH AND FUN.

Hand-picked from across the globe, our bathroomware combines impeccable design and unmatched quality for looks that are sure to wow.

We've partnered with our factories to design products that Kiwis are proud to use, as well as introducing new materials and technologies to suit the local market.

#### CONTENTS

| BATHROOMWARE               | 1  |
|----------------------------|----|
| Contents                   | 2  |
| Vessel Basins              | 4  |
| Mirrors & Mirror Cabinets  | 7  |
| Vanities, Tops & Slab Tops | 10 |
| Baths                      | 17 |
| Toilets                    | 20 |
| SUPPORTING SHOWROOMS       | 27 |

#### **CARE** AND USE

**ACRYLIC BATHS:** The glossy/matte acrylic finish should be regularly wiped clean with non scouring, neutral wash solutions. Avoid abrasive cleaners or use mild abrasives sparingly if absolutely necessary.

**STONE RESIN BASINS AND BATHS:** The gloss finish on these products is a generous layer of 'gel-coat' which should be regularly wiped clean with non scouring, neutral wash solutions. Lost luster can be returned using a similar range of products you might use to polish a car paint job. For severe scratching start with a cutting compound and only use wet and dry sand papers if absolutely necessary beginning with 1000 grit or 800 grit if required. Rub only very lightly with plenty of water to avoid scratching or penetrating the gel-coat surface layer.

The matte finish on these products should be regularly wiped clean with non scouring, neutral wash solutions or a mild abrasive as required. For severe scratching use wet and dry sand papers beginning with 1000 grit or 800 grit if required. Rub only very lightly with plenty of water to avoid scratching.

**CABINETS:** Wood veneers, laminates or lacquered finishes should be regularly wiped clean with non scouring, neutral wash solutions. Never use an abrasive cleaner or petroleum based products.

**MIRRORS:** For best results use a moistened microfibre cloth to remove dry dirt or grime, followed by cleaning with a dry microfibre cloth.

Avoid using alkaline (ammonia) or acid (vinegar) based products you not only risk damaging the silvered backing of the mirror, but also tend to leave behind streaks and smears.

**TOILETS:** Vitreous china finishes are best cleaned with cream or mild abrasive toilet specific cleaners. Do not use harsh abrasives on the toilet seat surfaces.





**ΛrchiPro.** 







Our lead free ranges offer durability and functionality. They have been constructed from high quality corrosion resistant stainless steel making them lead free, meaning they're safe for you and the environment.







**Ø400 x 130mm H**WD38499SQ Snow Quartz



**Ø400 x 130mm H** WD38499MB Marble



Ø400 x 130mm H

■ WD38499WH Gloss White (shown)



Ø380mm x 110mm H

WD38334GY Matte Grey/ White




WD38334MW Matte White (shown)WD38334WH Gloss White



500mm W x 300mm D x 200mm H WC Basin

- WD3877WH Gloss White
- WD3877WH Matte White





**543 x 110mm H Forme Basin** WD38454MW Matte White



Ø400 x 120mm H Rounde Basin

WD38576MW Matte White (shown)

WD38576WH Gloss White



Ø400 x 130mm H Caeser Basin

- WD38523MW Matte White (shown)
- WD38523WH Gloss White



Ø380mm x 110mm H

WD38334SQ Snow Quartz

## Ø360 x 120mm H includes clikclak waste Verotti Stainless Steel WD1500BG Brushed Gold

Ø360 x 120mm H Verotti Stainless Steel WD1500BC Brushed Copper

includes clikclak waste



850mm LED Mirror with Demister Matte Black MC850BL

CADRE ROUND FRAMED Ø850MM

850mm LED Mirror with Demister Brushed Stainless MC850BS

Ø360 x 120mm H Verotti Stainless Steel WD1500BS Brushed Stainless

#### Ø360 x 120mm H

Verotti Stainless Steel WD1500GM Gun Metal

#### **OVAL MIRROR CABINETS**

- Copper free glass
- · Door hinges are strategically positioned to avoid line of sight
- · Satin black or white painted finish



500mm wide x 120mm deep x 900mm high mirror cabinet KZMGRO500WH White

· Cabinets can be simply drilled directly onto the wall, there are pre-drilled holes on the back of the mirror



**LED MIRRORS** - 3 LIGHT SETTINGS, FRAMED AND UN-FRAMED





FW9269MW (without overflow) FW9269OMW (with overflow)

Clikclak waste 32mm, matte white FW9269WH (without overflow)

FW9269OWH (with overflow)

Clikclak Waste 32mm, gloss white



FW9269BC (without overflow) FW9269OBC (with overflow)

Clikclak waste 32mm, brushed copper



includes clikclak waste


FW9269 (without overflow) FW9269O (with overflow)

FW9269BG (without overflow)

Clikclak waste 32mm, brushed gold

FW9269OBG (with overflow)

Clikclak waste 32mm, chrome





FWU9503BS (without overflow) FWU9502BS (with overflow)

Clikclak waste 32mm, brushed stainless



FW9269GM (without overflow) FW9269OGM (with overflow)

Clikclak waste 32mm, gun metal



FWL9269AI (without overflow) FWL9269OAI (with overflow) Clikclak waste 32mm, aged iron



FWL9269 (without overflow) FWL9269O (with overflow)

Clikclak waste 32mm, oil rubbed bronze

• Soft close quick release hinges to assist with the cabinets installation



500mm wide x 120mm deep x 900mm high mirror cabinet KZMGRO500BL Black

### **SQUARE MIRROR** CABINETS

Concealed storage solution for the bathroom

- Surface or recess mounting cabinets with internal storage
- $\boldsymbol{\cdot}$  Quick release hinges on the mirror doors to assist with installation
- Doors are hinged on the inside edge to allow the mirrors to reflect back on themselves when both opened
- Dual glass shelves behind each door





1 Door 600mm W x 120mm D x 700mm H KZMG600WH White



3 Door 900mm W x 120mm D x 700mm H KZMG900WH White



3 Door 1200mm W x 120mm D x 700mm H KZMG1200WH White



**4 Door 1600mm W x 120mm D x 700mm H**KZMG1600WH White

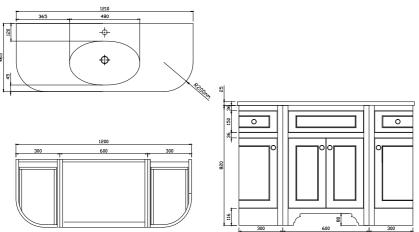
#### **ENGLAND** VANITY

Free standing cabinet with a matte paint finish and satin white stone resin moulded top.

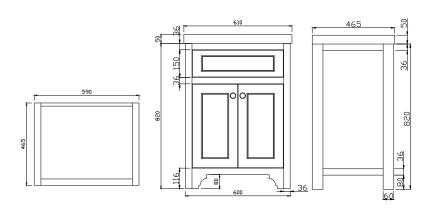
#### Cabinets made from E-ZERO MDF (low formaldehyde)

- Finished in matte grey lacquered paint finish
- Chrome drawer pulls
- Soft closing hardware
- Solid surface top satin finish
- Basin with overflow (hidden)





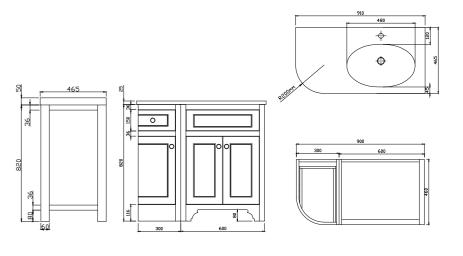




610mm W x 465mm D x 845mm H

KZENG600GY Grey

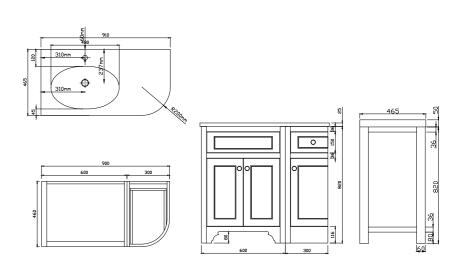




900mm W x 465mm D x 845mm H

KZENG900RGY Grey





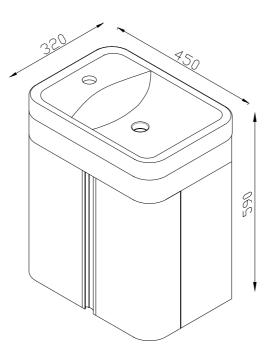
900mm W x 465mm D x 845mm H KZENG900LGY Grey

### **VANITIES - POWDER ROOM**

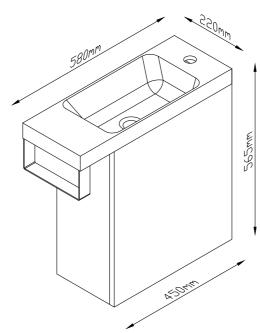
Wall hung vanities

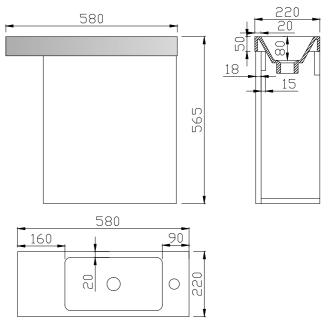












#### **VANITIES - WALL HUNG**

Wall hung vanities

#### Sturdy wall hung cabinets made from E-ZERO MDF (low formaldehyde)

- Finished in glossy white lacquer, black wood or beech wood grain laminate
- Concealed drawer grip
- Soft closing drawer hardware
- Vanity and top sold separately

Vanity 600mm W x 470mm D x 465mm H

KZCS600WH White (shown)
KZCS600BL Black

KZCS600BE Beech

Lexus Top

600mm wide x 470mm deep x 25m thick

Solid surface satin finish

KZTL600A



Vanity

900mm W x 470mm D x 465mm H

KZCS900WH White

KZCS900BL Black

KZCS900BE Beech (shown)

Lexus Top

900mm wide x 470mm deep x 25m thick

Solid surface satin finish

KZTL900A



Vanity

1200mm W x 470mm D x 465mm H

KZCS1200WH White KZCS1200BL Black (shown)

KZCS1200BE Beech

Lexus Top

1200mm wide x 470mm deep x 25m thick

Solid surface satin finish

KZTL1200A



Vanity

Dual Basin 1200

1200mm W x 470mm D x 465mm H

KZCS1200WHDBL White KZCS1200BLDBL Black KZCS1200BEDBL Beech (shown) Lexus Top

1200mm wide x 470mm deep x 25m thick

Solid surface satin finish

KZTL1200DA



Vanity Dual Bowl

1600mm W x 470mm D x 465mm H

KZCS1600WH White KZCS1600BL Black (shown)

KZCS1600BE Beech

Lexus Top

1600mm wide x 470mm deep x 25m thick

Solid surface satin finish KZTL1600DA



#### **STONE TOPS - LEXUS GREY**

Solid surface - grey satin finish





Lexus Grey Stone Top 900mm wide x 470mm deep x 30m thick

Solid surface satin finish, grey KZTL900/30AGY



Lexus Grey Stone Top 1200mm wide x 470mm deep x 30m thick

Solid surface satin finish, grey KZTL1200/30AGY



Examples of stone tops mounted on Kzoao wall hung vanities





#### LEXUS SLAB TOPS

Stone resin slab tops for 600, 900, 1200 and 1600mm tops, Matte White



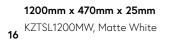
Examples of slab top mounted on Kzoao wall hung vanities

600mm x 470mm x 25mm KZTSL600MW, Matte White





Examples of slab top mounted on Kzoao wall hung vanities





Examples of slab top mounted on Kzoao wall hung vanities

#### 1600mm x 470mm x25mm KZTSL1600MW, Matte White



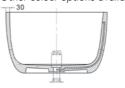
### **STONE BATHS**

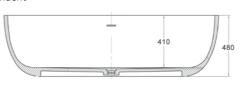
Made from a luxurious solid stone resin composite with smooth elegant lines

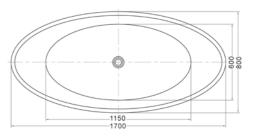


#### Free standing stone 'Quila' bath with pop up waste

WD6589SQ Snow Quartz 1700mm L x 800mm W x 480mm H (shown) WD6589CQ Carbon Quartz 1700mm L x 800mm W x 480mm H Other colour options available on indent



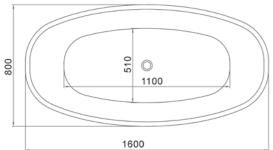




### **ACRYLIC** BATHS

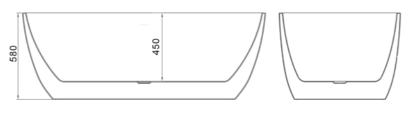
Manufactured from pure acrylic sheets, offering strength and durability, an easy clean surface for health and hygiene.





### Free standing acrylic 'Coco' bath with pop up waste

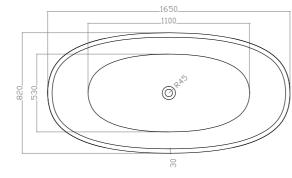
 $\label{eq:matteblack} \mbox{Matte Black 1600mm L} \times \mbox{800mm W} \times \mbox{580mm H} \mbox{ (Shown)} \\ \mbox{WD6026BL}$ 



### Free standing acrylic 'Coco' bath with pop up waste

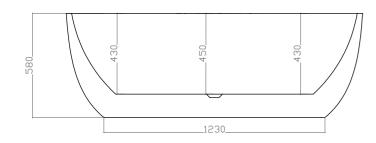
Gloss White 1600mm L x 800mm W x 580mm H WD6026WH

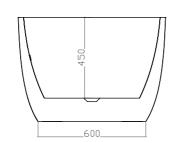




Free standing acrylic 'Dublin' bath with pop up waste

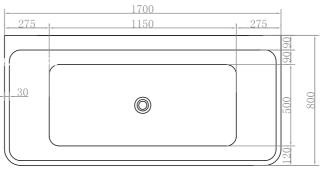
Matte White 1650mm L x 820mm W x 580mm H BPBA8000MW





### **SMITH** BATHS






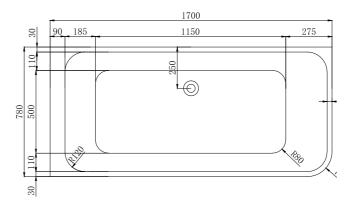
600 455 024

Includes white clikclak waste

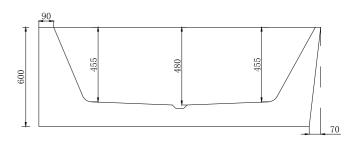
The Smith Back to wall acrylic bath BPBA8356-170 1700mm L  $\times$  800mm W  $\times$  600mm H *(Shown)* BPBA8356-150 1500mm L  $\times$  800mm W  $\times$  600mm H Available in gloss white or matte white







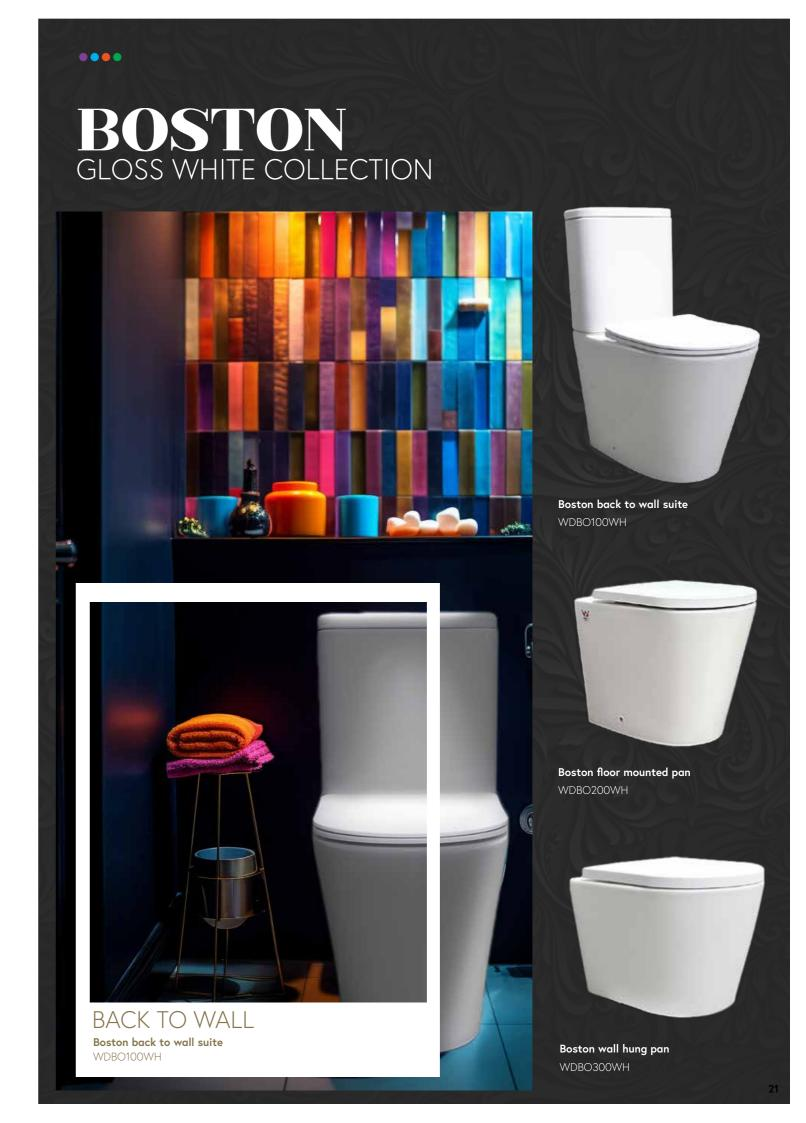
Includes white clikclak waste



19

The Smith Back to wall corner acrylic bath left and right BPBA8356-170L 1700mm L  $\times$  780mm W  $\times$  600mm H *(Shown)* BPBA8356-170R 1700mm L  $\times$  780mm W  $\times$  600mm H Available in gloss white and matte white











# OXFORD INWALL COLLECTION

#### The Concealed Attraction of an Oxford In-Wall Cistern

An In-wall Cistern is mounted behind the wall, creating a practical and elegant finish to your bathroom or powder room. These hidden gems subtly transform bathrooms into havens of understated style and space. Their unassuming presence brings forth measurable benefits:

Appreciate the hushed flushes that blend seamlessly into your bathroom or powder room.

Revel in ease of maintenance where unbroken lines promote effortless cleaning.

In their concealment, in-wall cisterns provide modern conveniences - with simple designs and push button face plates that are easy to use, suiting users of all ages. A choice of finishes integrating into any décor.



#### **OXFORD** IN-WALL CISTERNS

Behind the wall flushing systems

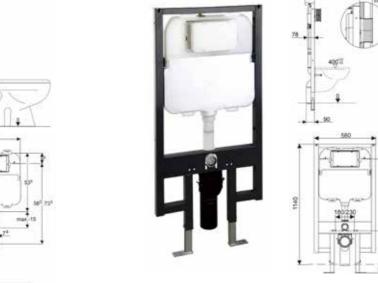
The Oxford Pneumatic Slim In-Wall Cisterns and Faceplates are a cutting-edge solution for modern bathrooms. These innovative cisterns are designed specifically to be used with Oxford faceplates and wall hung and floor pans. The cisterns offer a seamless and sleek installation with their pneumatic flushing mechanism, and they provide a powerful and efficient flush every time, surpassing traditional mechanical mechanisms.

• WELS rating: 3 star 6-3 L/min



Oxford Pnuematic Slim In Wall Frameless Cistern

For use with floor mounted pans KI1001FL



Oxford Pnuematic Slim In Wall Full Frame Cistern

\* For use with wall hung pans KI1001FF



Oxford Pnuematic Face Plate

Chrome 236mm x 152mm x 8mm KI5020CP



Oxford Pnuematic Face Plate

Brushed Nickel 236mm x 152mm x 8mm KI5020BN



Oxford Pnuematic Face Plate

Gun Metal 236mm x 152mm x 8mm KI5020GM



Oxford Pnuematic Face Plate

Matte Black 236mm x 152mm x 8mm KI5020MB



Oxford Pnuematic Face Plate

White 236mm x 152mm x 8mm KI5020WH



Oxford Pnuematic Face Plate

Brushed Gold 236mm x 152mm x 8mm KI5020BG

#### **SUPPORTING SHOWROOMS**

**NORTHLAND** Northland Plumbing Supplies Ltd **NORTH SHORE** David Reid Homes (North Shore) Ltd

Renoarts (North Shore)

Universal Hardware Takapuna Plumbing World Albany

**CENTRAL AUCKLAND** Placemakers Mt Wellington **EAST AUCKLAND** Elite Bathroomware East Tamaki

SOUTH AUCKLAND O'Briens Plumbing and Bathroomware Takanini

**HAMILTON** Plumbing World Frankton Plumbing World Te Rapa

TAURANGA Harrison Bloy Tauranga

> Plumbing World Tauranga Plumbing World Mt Maunganui

**ROTORUA** HH Dimond Plumbing Plus

TAUPO Zip Plumbing Plus Taupo

> O'Briens Plumbing and Bathroomware Taupo Plumbing World Whakatane

**HAWKES BAY** AW Holder Plumbing Plus Hastings

AW Holder Plumbing Plus Napier

O'Briens Plumbing and Bathroomware Hastings

TUMU ITM Napier and Havelock North

WHANGANUI My Plumbing Depot

WHAKATANE

**NEW PLYMOUTH** ITM New Plymouth Building Supplies

> ITM Stratford Savvy Gas

Zip Plumbing Plus New Plymouth

**FEILDING** My Plumbing Depot

PALMERSTON NORTH Heatrite

**MASTERTON** 

Zip Plumbing Plus Masterton

WELLINGTON Zip Plumbing Plus Hutt Valley (Petone)

Zip Thorndon Quay

Zip Plumbing Plus Tawa

**PICTON** ITM Picton

**CHRISTCHURCH** Harrison Bloy Christchurch

Reece Cranford Street Oakley's Bathroom Centre

Placemakers Addington Placemakers Hornby

Placemakers St Albans Unico Italiano

TIMARU Harrison Bloy Timaru

Menzies

Placemakers Timaru DUNEDIN Reece Dunedin

Oakleys Bathroom Centre

Placemakers Dunedin Timeless Tiles Ltd

WANAKA Reece Wanaka Placemakers Wanaka

Mico Wanaka

QUEENSTOWN Reece Queenstown

Unico Italiano





waterware.co.nz info@waterware.co.nz +64 9 273 9191

